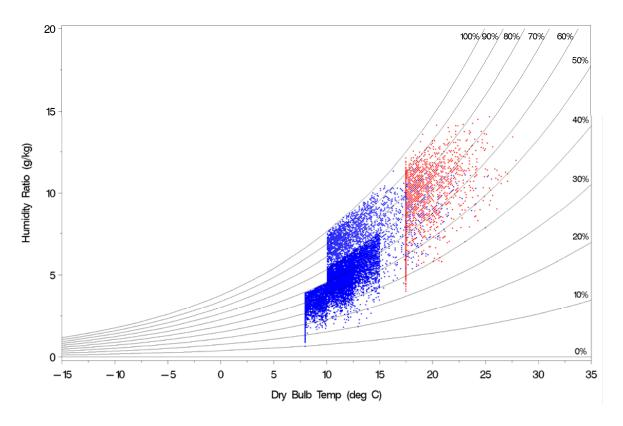
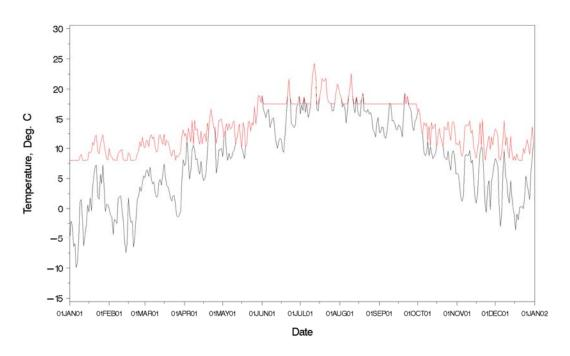
Historic climate in Sael & Canal Room Local Heating

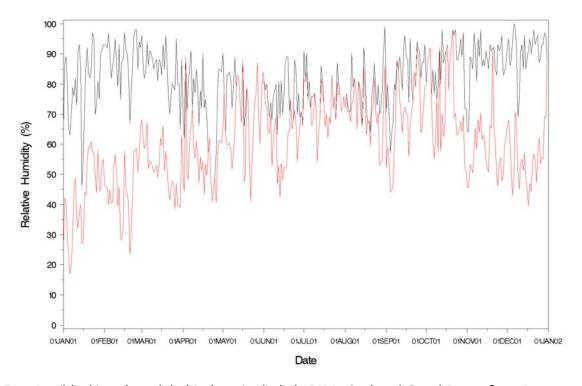


Psychometric chart showing the modeled indoor climate in Sael and Canal Room with localized heating (January 1901 to December 1952). Data points in blue represent October-May and in red June-September.

Historic climate in Sael & Canal Room Local Heating



Exterior (black) and modeled indoor (red) daily temperature in Sael and Canal Room from January 1901 to December 1901, based on local heating scenario.



Exterior (black) and modeled indoor (red) daily RH in Sael and Canal Room from January 1901 to December 1901, based on local heating scenario.

© J. Paul Getty Trust / Netherlands Institute for Cultural Heritage / Museum Ons' Lieve Heer op Solder